## PINE VALLEY & CHILD SUPPORT

The Richland County Pine Valley & Child Support Standing Committee will convene at 6pm, Monday, March 20, 2023, in the **community room of <u>Pine Valley Community Village, 25951 Circle View Lane, Richland</u> <u>Center, WI 53581</u>** 

- 1) Call meeting to order
- 2) Approve the agenda and verify the posting
- 3) Approve the minutes of the February 20, 2023, Pine Valley & Child Support committee meeting
- 4) **CS** Review/Approval of monthly bills
- 5) CS Performance numbers for previous month
- 6) CS Agency expenditure & rolling budget for previous month
- 7) **CS** Director's report
- 8) **PV** Accounts Receivable Trend Report
- 9) **PV** Consideration of Vouchers
- 10) **PV** Census recap, Financial report (balance sheet, statement of operations, cash flow, and status of Federal Audit of Pine Valley's use of Provider Relief Funds)
- 11) PV Consideration of wireless controller proposal
- 12) PV Administrator's report (VCA, new hires, Solar)
- 13)  $\mathbf{PV}$  future agenda item
- 14) Adjournment

## Pine Valley & Child Support Standing Committee – Meeting Minutes

## Held at Pine Valley Community Village, in the community room

## February 20, 2023 – 6:00pm

**Attendance:** Board members present included Richard McKee, Pat Rippchen, Steve Williamson, Ken Rynes, Don Seep and Marty Brewer. Barb Voyce was absent. Staff present included Tom Rislow – Administrator, Amy Hoffman – Director, Therese Deckert – administrative assistant, (and Clint Langreck – Richland County Administrator, who was present for only the closed session portion of the meeting).

**Call to order:** The meeting was called to order at 6:00pm by the chairperson, Richard McKee.

Motion made by Steve Williamson and seconded by Marty Brewer, to **approve the agenda** and **verify the posting**. Motion passed.

Motion made by Don Seep and seconded by Pat Rippchen to **approve the minutes** of the PV/CS January 16, 2023 meeting. Motion passed.

Motion made by Steve Williamson and seconded by Don Seep to move into closed session. Motion passed.

Closed session was held regarding performance evaluations of the Pine Valley Administrator and the Child Support Director

Motion made by Ken Rynes and seconded by Marty Brewer to move out of closed session. Motion passed.

**CS** Review/Approval of monthly bills. Motion made by Ken Rynes and seconded by Pat Rippchen to approve the bills as presented. Motion passed.

**CS** performance numbers for the previous month were reviewed.

**CS** agency expenditure and rolling budget results were reviewed

CS Director's report.

**PV Accounts Receivable Trend report**. Therese's report showed days in accounts receivable for January of 55.26; for December it was 52.85. The goal is to be under 40. Therese commented on the status of accounts where the county has a lien in place, and pointed out the effect on the trend numbers from the delay in receiving updated family care rate payments retro to July 1, 2022, which amount to over \$244,000.

## PV Consideration of vouchers.

Therese highlighted **cash receipts** for January of \$838,661.51 which included \$86,514 Medicaid retro payment. Therese pointed out that WI County Mutual Insurance amount of \$57,216.18 was for six months of liability insurance and twelve months of property insurance . Therese said payroll expenses amounted to \$576,740.23 which included two full Holidays, Christmas and New Year's, and two partial Holidays, Christmas Eve and New Year's Eve. She said the payroll figure also included the annual 'sick pay' payout which amounted to \$23,410. She said vouchers amounted to \$216,683.87. The cash variance for the month totaled a negative \$17,804.61.

From the **Cash Disbursements Journals for January**, Therese highlighted check #9677 to Theresa Hall for \$1,000 for tuition reimbursement. Motion made by Marty Brewer and seconded by Pat Rippchen to approve the vouchers. Motion passed.

**PV Census**. Tom reviewed the census report for January, highlighting the SNF census average of 65/day and the CBRF census average of 14/day. **PV Financials.** Therese highlighted from the balance sheet, the current operating cash balance of \$3,195,519, which she said amounts to almost 4 months of operating expenses. She pointed out that the Debt Service Account no longer shows since it was zeroed out with the \$300,000 transfer to the county in January.

From the **PV operations statements for January**, Therese highlighted the total revenues of \$890,980. She mentioned a software glitch as reason for Medicare Part B figures missing, but that this will be corrected and the figures added going forward. When reviewing expenses of \$976,912, she reminded everyone that the expenses included the \$57,216 for insurances. She said this left a bottom line for

the month at a net loss of \$85,933 (which includes depreciation expense of \$93,640).

**PV Cash Flow Report**. Therese shared the cash flow report, showing comparisons of cash flow since January of 2022 on a month by month basis.

**PV Federal Audit** of Provider Relief Funds received by Pine Valley. Therese reviewed the status of this audit.

**PV Consideration of copier proposal**. Motion made by Don Seep and seconded by Steve Williamson to approve purchasing a new copier for the facility from Rhyme for \$9,270; with expected ROI of just under 5 years due to the anticipated decrease in on-going maintenance costs. Motion passed.

**PV Administrator's report.** Tom gave an update on the initiative to pursue Foreign workers, specifically the recruiting fee for RNs, as well as his on-going concern about housing options. He also announced that Ann Durst was chosen to be the new Food Service Supervisor. He also shared the results of the recent State survey. He also spoke of the March 14, 2023, Advocacy Day at the State Capitol (9am to 3pm), and encouraged attendance. He also shared that a comparison study has begun of different medical supply vendors.

**PV Consideration to affirm action taken by Pat Rippchen**, (RN, and current Trustee) in representing this body's approval of the facility's plan of correction for citations from the recently completed State survey. Motion made by Marty Brewer and seconded by Ken Rynes to affirm Pat's action. Motion passed.

Motion to adjourn made by Ken Rynes and seconded by Marty Brewer; motion passed.

Next meeting will be on Monday, March 20, 2023, at 6pm.

Invoices Submitted: 2/15/2023 to 3/15/2023

Budget	# Description - Line Item & Invoice	Invoice Total	Budget Line Total
5225	Telephone		\$36.13
	Genuine Telecom - 2/20/2023	\$36.13	
5313	Copies and Duplication		\$5.40
	Rhyme Inv# AR620560	\$5.40	
5255	Service Process Fee		\$242.51
	Dane County Sheriff's Office - 23FA09	\$67.51	
	Green County Sheriff's Dept - 20FA08	\$75.00	
	Eau Claire County Sheriff's Office - 23FA14	\$100.00	·····
5253	Genetic Testing		\$69.00
	LabCorp Inv# 75978025 - 23AD38	\$69.00	······
5311	Postage & Envelopes		\$167.99
	Shopping News (Pre-printed return envelopes)	\$167.99	
	Total Expenses:	\$521.03	\$521.03

000000596900 TELEPHONE: (608)647-8291 ACCOUNT NO: 596900 430 W Union St Suite 3 Current Billing **Previous Bill** Payment/Adj Genuine P.O. Box 409 \$36.13CR \$36.13 \$36.13 \$36.13 POPPORTS IN Richland Center, WI 53581 **MESSAGE CENTER BILLING INQUIRIES CALL 608-647-2345 BILL AT A GLANCE 02/20/2023** \*\* PAYMENTS RECEIVED AFTER 02-14 ARE NOT POSTED \*\* **RICHLAND COUNTY** WE APPRECIATE THE PROMPT MANNER IN WHICH YOU HAVE BALANCE FROM LAST BILLING 36.13 PAID YOUR ACCOUNT Payments Received - Thank You 36.13CR 01-30 **Previous Balance Due** .00 TOTAL PAYMENTS LAST YEAR \$328.79 DON'T FORGET TO LIKE AND FOLLOW US ON FACEBOOK FOR SUMMARY BY SERVICE IMPORTANT ANNOUNCEMENTS AND COMMUNITY EVENTS! (608)647-8291 Service For: 36.13 **CURRENT BILLING AMOUNT** 36.13 **Total Due: Please Pay This Amount** 36.13 16PM DER MAR গ্ৰিন্থ ল

> 1 2023 B۱ 生5225

ß E

I 11

Ē

Please return lower portion with your payment...retain upper portion for your records

265 1 AV 0.471 RICHLAND COUNTY 265 C-2 5 CHILD SUPPORT 181 W SEMINARY ST RM 213 RICHLAND CENTER WI 53581-2356

**GENUINE TELECOM** 430 W UNION ST STE 3 **PO BOX 409** RICHLAND CENTER WI 53581-0409 ╻╢╷╢╗╔┖┊╗┑┰╖┙┇║╫╙┖┚╗╷╢╺╖╽╔┚┱╢┸╖╼╕╿╣╷┠╺╹┱┚┝╝╝╸╸╸╸┚╏╖╌╝╻╴╝╷╢╵╸

## 

## 

535930000059690060864782910000036138

Genuine

430 W Union St Suite 3 P.O. Box 409 Richland Center, WI 53581

02/20/2023 000110

Check for Address Change Payment Due Total Due 03/05/2023 \$36.13 Enter Amount Paid

RICHLAND COUNTY ACCOUNT NO: 596900 A000NL TELEPHONE: (608)647-8291

Total Due



USA

**Richland County Child Support** 

181 W Seminary St Rm 213 Richland Center, WI 53581

## **CONTRACT INVOICE**

Invoice Number:	AR620560
Invoice Date:	3/8/2023
Account Number:	PT9518
<b>Balance Due:</b>	\$5.40

Customer: Richland County Child Support 181 W Seminary St Rm 213

Richland Center, WI 53581

Account No	Payment Terms	Due Date	Invoice Total	Balance Due
 PT9518	Net 30 days	4/7/2023	\$ 5.40	\$ 5.40
		Invoice Remarks		

Contract Number	Contact	Contract Amount	P.O. Number	Start Date	Exp. Date
CN1858-01		\$ 5.40		3/9/2016	4/8/2023
	Cor	ntract Remarks			

Please visit www.rhymebiz.com to order toner, place service calls & enter your meter readings.

#### Summary:

Bill To:

Contract base rate charge for the 3/9/2023 to 4/8/2023 billing period	\$0.00
Contract overage charge for the 2/9/2023 to 3/8/2023 overage period	\$5.40 **
**See overage details below	\$5.40

#### Detail:

Equipment included under this contract

#### Sharp/MXM266N MFP

Number	Serial N	lumber		Base Adj.	Location	,			
30084	65004	081	alanogli Gullan	\$0.00	Richland Cou 213	inty, Child Support :	181 W Seminar	yStRm	
					Richland Cen	iter, WI 53581			
Meter Type	Meter Group	Begin Meter	End Meter		Total	Covered	Billable	Rate	Overage
B\W	30084 - B\W	97,060	97,451		391	0	391	0.013800	\$5.40 \$5.40

113	E G Mar				
By	- 53	13	)	and an and a second	 an ay year ta sa

Visit us at www.rhymebiz.com Shop at shop.rhymebiz.com Rhyme PO Box 338 Portage WI 53901

Invoice SubTotal	\$5.40
Tax:	\$0.00
Invoice Total	\$5.40
Balance Due:	\$5.40

#### Statement of Process Costs

Dane County Sheriff's Office Civil Process 115 West Doty Street Madison WI 53703 Main Phone: (608) 284-6824 Billing Phone: (608) 284-6822

RICHLAND CO CHILD SUPPORT A	AGENCY [	Process Number: 23001098
181 W SEMINARY ST; RM 213	· [	Court Case No.: 5223FA000009
RICHLAND CENTER, WI 53581	· [	SUMMONS
	Γ.	PETITION
	[	NOTICE OF MOTION
	[	MOTION
	[	AFFIDAVIT
	]	CONFIDENTIAL PETITION ADDENDUM
	··· [	OTHER
	r	FINANCIAL DISCLOSURE STATEMENT

[ LETTER

(Petitioner) RICHLAND CENTER, WI 53581

(Respondent) and Person Served/Attempted BLACK EARTH TWP, WI 53515

Date	Description	Amount
 02/22/23 02/22/23	SERVICE FEE MILEAGE CHARGE	40.00 27.51
	FINAL PAYMENT DUE:	67.51

I hereby certify that the payment due is correct. Payment is due to the Dane County Sheriff's Office no later than 60 days from the original billing date. Accounts past due may be subject to a collection agency which may charge additional fees.

> Dane County Sheriff's Office Civil Process Division

Payment Options:

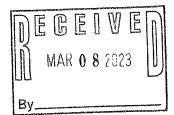
- Pay by credit/debit card by going to the Payments tab at:
   www.danesheriff.com/services/civil-process/make-a-payment.
   Use the pay location code (PLC) of 6557 and the Process Number(s) listed above.
- Pay by check or money order made payable to the Dane County Sheriffs Office and mail to the address above. Please include the Process Number(s) on your check or money order.
- Pay at window/drop-box by check, money order, or cash with exact amount. (Receipt by mail only if requested).

03/06/23 09:39	4011 Page: 1	
Responsible Party: RICHLAND CO CHILD SUPP 181 W SEMINARY ST., RM RICHLAND CENTER, WI 53	213 [ Court Case No.: 2	020FA8
	(Defendant) MONROE, WI 53566	
Date Seq Docno	Typ Description	Amount
03/06/23 1 1	CHG Notice of Motion	75.00

FINAL PAYMENT DUE: 75.00

I hereby certify that the payment due is correct. Please make checks payable to Green County Sheriff, and include the process number on the check. Please remit payment within 30 days.


Jeffrey S Skatrud Green County Sheriff 2827 6TH ST, P.O. BOX 473 MONROE, Wisconsin 53566



03/06/23 09:53		Eau Claire County Sheriff's Office Statement of Process Costs Pag					Page:	4654 1		
181 W SEMINARY ST. RM 213				Ē	<pre>[ Process Number: 23-0217 [ Court Case No.: 23FA14 [ CHILD SUPPORT-SUMMONS/PETITION [ NOTICE OF MOTION [ AFFIDAVIT [ CONFIDENTIAL PETITION ADDENDUM [ CHILD SUPPORT GUIDELINES [ FINANCIAL DISCLOSURE STATEMENT</pre>					
		(T	O BE S			WI	54768			
Date	Seq Doc	cno	Тур De	escr	iption	n.		Amount		
03/06/23	1	1	CRC CI	HILD	SUPPO	ORT-	SUMMONS/PETITION	ente prov prov della della prov bern	100.00	)
	FINAL PAYMENT DUE: 100.00								)	
							orrect. Please main the process number			le

Dave Riewestahl, Sheriff Eau Claire County Sheriff 721 OXFORD AVE # 1400SO EAU CLAIRE, WISCONSIN 54703

By: stol -Deputy





BILL NO.	ACCOUNT	DATE	PURCHASE ORDER NO.	PAGE
				_

75978025 48400050 03/02/23

## CASE INVOICE

R E P O R T T O

RICHLAND CO CHILD SUPPORT PO BOX 541 (DB) 181 W SEMINARY STREET RM 213 RICHLAND CENTER, WI 53581 RICHLAND CO CHILD SUPPORT

PO BOX 541 181 W SEMINARY CHTSE RICHLAND CENTER, WI 53581-0541

Federal Ta 13-375-73	ax ID: 70		CLI	CASE NO. ENT REF 1 ENT REF 2	1D300764 8388663 5223AD38			
	REL	PATIENT NAME	SPECIMEN NO.	TEST *	SPEC **	REPORT DATE	PAYMENT NO.	AMOUNT
	M		332M30027230	A	1	03/01/23		23.00
	с		332M30027240	А	1	03/01/23		23.00
	AF		332M30027250	A	1	03/01/23		23.00
			Ву	E B E I MAR 0 6 #5253	2023			

BALANCE

\$69.00


Please note that in addition to this bill you will receive a monthly statement. When making a payment please attach a copy of this bill and/or place the bill number on remittance.

\*TEST DESCRIPTIONS = A: RBC.HLA,DNA; B: HLA & DNA; C: DNA; D: DNA(DECEASED CASE); E: TWO PARTY; F: DRAW FEE; G: REACTIVATION FEE; H: OTHER I: RE-TEST; NEW CASE \*\*SPECIMEN DESCRIPTIONS = 1:BUCCAL 2:BLOOD 3:OTHER TISSUE

PLEASE REMIT PAYMENTS TO:

LABORATORY CORPORATION OF AMERICA, HOLDINGS P.O. BOX 8029 BURLINGTON, N.C. 27216-8029 INQUIRIES REGARDING BILLING SHOULD BE MADE TO:

P.O. BOX 2200 BURLINGTON, N.C. 27216-2200 1-800-452-9452



I

NVOICE

Т

0

Shopping Ne	2005	RICHLAND COUNTY CHILD SUPPORT
PO Box 446 Dubuque, Iowa 52004-446 billing@wcinet.com	23) Total Amount Due 167.99 21) Ourrent Net Amount Due 22)	Net 25
-	167.99	.00 .00 .00
	4 Page Number 5 Billing Date	6] Billed Account Number 7] Advertiser/Cilent Number MELISSA BOMKAMP
Advertising Invoice	1 02/28/23	608-647-2911 <b>22589</b>
8	ldress	
RICHLAND COU		Amount Paid:
	D MINARY, ROOM #213 NTER WI 53581	Comments:

#### Please Remit to Woodward Community Media

.....

PO Box 446 Dubuque, Iowa 52004-446

		Please Return Upper Portion				
10 Date	11) Reference	12[13]14] Description-Other Comments/Charges	15  SAU Size 16  Billed Units	17  Times Run 18  Rate	19  Gross Amount	[20] Net Amount
02/21/23	329949 WPO	#10 WINDOW ENVELOPES RCPO P# 59466	2500	1 0.00	167.99	167.99
		DECELLAD MAR 0 8 2023 By	¥5311		· · ·	

Invoice

Due date: 03/25/23

Statement of Acco	ount - Aging of Past		Due d	date: 03/25/23	
21 Current Net Amount Due	22 30 Days	60 Days	Over 90 Days	Unapplied Amount 2	3 Total Amount Due
167.99	0.00	0.00	0.00		167.99

#### WOODWARD COMMUNITY MEDIA (608) 6/7.2011

(608) 647-2911			* UNAPPLIED AMOUN	TS ARE INCLUDE	D IN TOTAL A	MOUNT DUE	,
24 Invoice Number	25 Billing Period		tiser Information 71-Advertiser/Client Number	2 Advertiser/Clie	nt Norre	<u>i i persona a s</u>	
022322589	02/2023	22589		RICHLAND		CHILD	S

## Monthly Agency Performance | Richland County

### Based on KIDS Data As of - 02/28/2023

	Current Month	Last Month	Last Year	End of Fiscal Year	Federal Fiscal Year
	FEBRUARY-2023	JANUARY-2023	FEBRUARY-2022	SEPTEMBER-2022	GOAL
CASE LOAD	752	749	755	753	
COURT ORDER	95.35%	94.93%	93.77%	94.02%	80.00%
PATERNITY	100.00%	100.17%	99.12%	108.08%	90.00%
CURRENT SUPPORT	79.99%	80.58%	81.84%	81.44%	80.00%
ARREARS	70.38%	65.77%	70.37%	85.90%	80.00%

## Medical Support

10/31/2022 643 cases with insurance ordered, 281 cases with it provided 43.7%11/30/2022 642 cases with insurance ordered, 281 cases with it provided 43.77%12/31/2022 633 cases with insurance ordered, 278 cases with it provided 43.92%1/31/2023 640 cases with insurance ordered, 282 cases with it provided 44.06%2/28/2023 647 cases with insurance ordered, 288 cases with it provided 44.51%

	CO Establishment	Paternity Establishment	Current Support	Arrears Collection		0
AGENCY SAUK	<b>Rate</b> 93.58%	Rate 99.16%	Collection Rate 80.95%	Rate 71.63%	FPM Caseload Count 3333	Caseload Group Medium
COLUMBIA	93.45%	98.73%	83.22%	71.43%	2350	Medium
CLARK	85.71%	94.43%	83.93%	70.87%	1085	Small
GREEN	93.17%	101.28%	81.14%	70.61%	1420	Small
RICHLAND	95.35%	100.00%	79.99%	70.38%	752	Small
LAFAYETTE	89.57%	102.00%	82.98%	69.80%	652	Small
STOCKBRIDGE- MUNSEE (TRIBE)	81.21%	98.20%	37.05%	69.72%	165	Small
FLORENCE	96.27%	99.17%	84.20%	69.62%	161	Small
CHIPPEWA	97.16%	100.69%	81.33%	69.20%	2921	Medium
IOWA	91.73%	99.04%	82.69%	68.62%	774	Small
DODGE	95.92%	99.24%	79.43%	68.41%	3729	Medium
PEPIN BUFFALO	94.74%	101.10%	81.48%	68.29%	247	Small
MONROE	93.40%	98.04%	78.16%	67.53%	2743	Medium
FOND DU LAC	88.26%	94.46%	82.06%	67.51%	5103	Large
GRANT	94.25%	100.13%	83.15%	67.21%	1773	Medium
RUSK	92.18%	101.80%	80.28%	66.75%	780	Small
BAYFIELD	96.61%	98.96%	81.13%	66.52%	384	Small
TAYLOR	93.38%	99.28%	81.26%	66.42%	740	Small
JEFFERSON	95.26%	100.24%	81.53%	66.16%	3542	Medium
BURNETT	95.60%	103.24%	79.88%	66.06%	772	Small

JUNEAU	91.98%	98.41%	78.81%	65.96%	1745	Medium
WAUKESHA	94.09%	96.61%	83.25%	65.78%	9204	Large
ADAMS	96.46%	99.69%	79.31%	65.14%	931	Small
WOOD	92.91%	100.55%	79.87%	64.90%	3570	Medium
BUFFALO PEPIN	93.09%	100.27%	81.05%	64.78%	492	Small
KEWAUNEE	89.47%	97.59%	83.90%	64.56%	665	Small
WALWORTH	90.11%	95.94%	76.97%	64.51%	3762	Medium
SAINT CROIX	92.57%	98.25%	80.60%	64.37%	3029	Medium
LINCOLN	93.80%	99.90%	79.36%	64.09%	1452	Small
BARRON	95.53%	100.44%	76.60%	63.92%	2126	Medium
WASHBURN	95.10%	98.46%	76.46%	63.73%	817	Small
DOOR	95.52%	96.89%	86.05%	63.68%	983	Small
ROCK	91.83%	97.30%	71.69%	63.65%	10042	Extra Large
WASHINGTON	92.31%	96.65%	82.29%	63.57%	4098	Medium
MARQUETTE	83.46%	95.28%	77.69%	63.13%	774	Small
MARATHON	89.10%	96.86%	77.80%	62.54%	4999	Medium
PIERCE	87.60%	94.57%	77.04%	61.95%	1282	Small
KENOSHA	88.70%	94.75%	73.50%	61.91%	11122	Extra Large
WAUSHARA	91.97%	100.14%	77.91%	61.87%	947	Small
PRICE	89.29%	94.85%	82.67%	61.45%	523	Small
WAUPACA	88.56%	94.47%	80.33%	61.34%	1941	Medium
LACROSSE	91.45%	95.11%	73.81%	60.82%	4634	Medium
TREMPEALEAU	90.03%	99.53%	77.66%	60.69%	1284	Small
OUTAGAMIE	90.34%	90.12%	77.09%	60.36%	8075	Large

HO-CHUNK (TRIBE)	74.63%	81.91%	60.06%	60.07%	406	Small
ONEIDA	92.85%	96.86%	75.50%	59.62%	1777	Medium
DUNN	90.94%	96.27%	77.30%	59.52%	1778	Medium
CRAWFORD	97.21%	99.31%	74.61%	59.35%	754	Small
OZAUKEE	91.61%	92.25%	77.76%	59.33%	1799	Medium
CALUMET	90.48%	83.90%	81.55%	59.00%	1407	Small
VILAS	83.67%	90.70%	72.03%	58.75%	753	Small
SHEBOYGAN	88.85%	94.59%	74.52%	58.61%	4851	Medium
PORTAGE	90.84%	98.95%	79.79%	58.57%	2654	Medium
VERNON	92.26%	98.34%	78.15%	58.47%	878	Small
IRON	84.91%	98.16%	79.98%	58.04%	232	Small
FOREST	91.19%	97.96%	79.95%	56.83%	545	Small
EAU CLAIRE	92.78%	97.30%	74.71%	56.82%	4873	Medium
OCONTO	90.90%	90.68%	78.53%	56.68%	1550	Medium
JACKSON	92.60%	96.63%	70.45%	56.49%	1162	Small
MANITOWOC	92.24%	95.12%	73.47%	56.44%	3971	Medium
POLK	85.08%	97.55%	76.82%	56.19%	1374	Small
GREEN LAKE	89.42%	95.09%	74.92%	54.93%	851	Small
WINNEBAGO	90.17%	93.98%	72.02%	54.55%	8503	Large
STATEWIDE TOTALS	85.25%	90.24%	74.14%	54.12%	338136	Extra Large
RACINE	84.50%	90.96%	67.08%	53.67%	15856	Extra Large

BROWN	88.73%	95.36%	75.81%	53.52%	13697	Extra Large
MARINETTE	91.35%	93.81%	73.55%	53.04%	2728	Medium
ASHLAND	94.36%	96.78%	70.43%	51.56%	1224	Small
DANE	90.70%	93.63%	76.76%	50.91%	28647	Extra Large
SAWYER	90.43%	95.46%	70.38%	49.78%	658	Small
DOUGLAS	89.61%	97.18%	73.72%	49.47%	2648	Medium
SHAWANO	87.76%	94.39%	66.07%	47.78%	1830	Medium
LANGLADE	94.35%	96.92%	63.93%	47.60%	1505	Medium
	74.97%	80.93%	62.12%	44.14%	117870	Largest
SOKAOGON	91.89%	118.52%	47.55%	39.66%	74	Small
TRIBES TOTALS	77.50%	89.75%	53.54%	38.54%	5306	Large
ONEIDA (TRIBE)	93.18%	95.37%	57.76%	38.40%	2362	Medium
(TRIBE)	37.36%	63.74%	49.88%	35.59%	1009	Small
	63.51%	98.80%	42.48%	32.91%	222	Small
(TRIBE)	83.15%	94.58%	44.42%	29.21%	1068	Small

ACS FINANCIAL SYSTEM

3/02/2023 8:25:33

RICHLAND COUNTY

GL520R-V08.19 PAGE 1

Expenditure Guideline Expenditure Guideline LEVEL OF DETAIL 1.0 THRU 4.0 FOR THE PERIOD(S) JAN 01, 2023 THROUGH FEB 28, 2023

		ANNUAL REVISED BUDGET	ENCUMBERED	ACT MTD POST	FED ACT YTD POSTED ESS AND IN PROCESS	REMAINING BALANCE	PCT
10	GENERAL FUND						
5540	CHILD SUPPORT						
0000	PROJECT						
5111	SALARIES - REGULAR						
5112	SALARIES - PART-TIME	0.00	0.00	0	.00 0.00 .00 0.00	0.00	
5115	TEMPORARY CASUAL	0.00	0.00	0	.00 0.00	0.00	
5119	VITAL RECORDS REQUEST FEES	0.00	0.00		.00 0.00		
5149	RETIREE SK LV/HE INS CONVERS SECTION 125 PLAN-CO SHARE FICA - COUNTY SHARE	0.00	0.00	0	.00 0.00	0.00	0
5150	SECTION 125 PLAN-CO SHARE	250.00	0.00	9	.20 18.40	231.60	7
5151	FICA - COUNTY SHARE	9,648.28	0.00	638	.43 1,276.86	8,371.42	13 -
5152	RETTREMENT - COUNTY SHARE	8,576.25	0.00	583	.26 $I, 166.52$	7,409.73	13 -
5153	RETIREMENT - COUNTY SHARE DENTAL INSURANCE-CO SHARE HEALTH INSURANCE - COUNTY SH	848.34	0.00	70	.26 1,166.52 .70 141.40 .20 1,512.40	706.94	16 -
5154	HEALTH INSURANCE - COUNTY SH	8,861.76	0.00	756	1,512.40	7,349.36	17 -
5155	LIFE INSURANCE - COUNTY SHAR	26.00	0.00	2	.52 5.04 .00 0.00	20.96	19 -
5161	HEALTH INS REIMBURSEMENT DED	500.00	0.00	0	.00 0.00	500.00	0
5212	ATTORNEY FEES	0.00	0.00	0	.00 0.00		0
5213	ACCOUNTING AND AUDITING SERV	1,400.00	0.00	0	.00 275.00	1,125.00	19 -
5216	INTERPRETER FEES TELEPHONE BOX RENT SERVICES ON MACHINES	500.00	0.00		.00 88.00		
5225	TELEPHONE	700.00	0.00		.37 72.74		
5228	BOX RENT	0.00	0.00		.00 0.00	0.00	
5248	SERVICES ON MACHINES	0.00	0.00		.00 0.00		
5250 5253	VITAL STATISTICS FEES GENETIC TESTING	1 000 00	0.00	0	.00 0.00	50.00	0
5255	GENEIIC IESIING DADED GEDVICE	2,000.00	0.00	0 526	.00 0.00 .46 526.46		26
5255	PAPER SERVICE CONSULTANTS CREDIT BUREAU FEES NOTARY FEES	2,000.00	0.00	520 0	.40 520.40	L,4/3.54	20
5272	CONSULIANIS Consulianis	0.00	0.00		.00 0.00		
5305	NOTADY FFFC	70.00	0.00		.00 0.00		
5311	DOGTACE AND ENVELODES	1 700 00			.73 249.62		
5312	POSTAGE AND ENVELOPES BOOKS AND FORMS	1,700.00			.00 0.00		
5313	CODIES AND DUDITCATION	200 00	0.00	0 7	85 48 07	151 93	24
5319	OFFICE SUPPLIES	1 040 00	0.00	193	44 193 44	846 56	18 -
5323	COPIES AND DUPLICATION OFFICE SUPPLIES CLEAR (ON-LINE DATA SEARCH)	200 00	0.00	0		200 00	10
5324	DUES & SUBSCRIPTIONS	2 240 00	0.00	340	06 490 06	1,749.94	21
5326	ADVERTISING	0.00			.00 0.00		
5334		660.00				660.00	
5335	MEALS	515.78	0.00			515.78	
5336		850.00				850.00	0
5339		546.00	0.00			546.00	0
5719	OTHER AGENCY SERVICES	0.00	0.00		.00 0.00		0
5813	COMPUTER MAINT & UPGRADES					500.00	0
5819	NEW EQUIPMENT	1,300.00	0.00		.00 0.00		
5906	UNEMPLOYMENT INSURANCE	0.00			.00 0.00	-	
5952	INTERNET/BANDWIDTH	0.00	0.00		.00 0.00		0
5999	BILLS-NO-LINE DETAIL						0
	PROJECT	168,594.34	0.00	12,011	.00 0.00 .38 23,218.33	145,376.01	13 -
	CHILD SUPPORT	168,594.34	0.00	12,011	.38 23,218.33	145,376.01	13 -
TOTAL:	GENERAL FUND	168,594.34	0.00	12,011	.38 23,218.33	145,376.01	13 -

3/02/2	NANCIAL SYSTEM 2023 8:18:13 OF DETAIL 1.0 THRU 4.0	FOR THE PERIOD	Revenue Guidel (S) JAN 01, 2023		3, 2023	GL	RIC 520R-V08.	HLAND COUNTY 19 PAGE 1
		ADOPTED BUDGET	ANNUAL ACT REVISED BUDGET ANI	T MTD POSTED ACT D IN PROCESS AND		REMAINING BALANCE	PCT	
10	GENERAL FUND							
4200 0000	INTERGOVERNMENTAL GRANTS AN PROJECT	ND						
4254	STATE AID - CHILD SUPPORT	102,364.00	102,364.00	0.00	0.00	102,364.00	0	
	PROJECT	102,364.00	102,364.00	0.00	0.00	102,364.00	0	
TOTAL:	INTERGOVERNMENTAL GRANTS A		102,364.00	0.00	0.00	102,364.00	0	
TOTAL:	GENERAL FUND	102,364.00	102,364.00	0.00	0.00	102,364.00	0	

3/02/2		FOR THE PERIOD(S)	Revenue Guidel: ) JAN 01, 2023	RICHLAND COUNTY GL520R-V08.19 PAGE 1				
		ADOPTED BUDGET REV		MTD POSTED ACT IN PROCESS AND		REMAINING BALANCE	PCT	
10	GENERAL FUND							
	PUBLIC CHARGES FOR SERVICES PROJECT							
	CHILD SUPPORT-SHERIFFS FEES	500.00	500.00	35.00	168.58	331.42	33	
	CHILD SUPPORT-GENETIC TESTS	250.00	250.00	113.00	178.00	72.00	71	
	CHILD SUPPORT-COURT COSTS	0.00	0.00	0.00	0.00	0.00	0	
TOTAL:	PROJECT	750.00	750.00	148.00	346.58	403.42	46	
TOTAL:	PUBLIC CHARGES FOR SERVICES	750.00	750.00	148.00	346.58	403.42	46	
TOTAL:	GENERAL FUND	750.00	750.00	148.00	346.58	403.42	46	

## **Child Support Expenditure Report**

Provider Name Richland County		Provider Cor Amy Hoffm	Contact Phone Number (608) 647-8663			
Supplier ID 0000071944		Reporting February	Provider Contact Email amy.hoffmancrook@co.richland.wi.us			
Line Code Name	Class Code Description	Line Code	Adjusted Current Month Expenditures	Reported Current Month Expenditures	Qtrly Employee Count	Shared Overhead Applied
Revenues/Program Income						
CS Child Support - Fees and Other Program Income-Dedicated (should be negative)	Revenues or Fees Collected	7480	(\$113.00)	(\$113.00)		
CS Child Support Service Income Dedicated (should be negative)	Revenues or Fees Collected	7483	(\$35.00)	(\$35.00)		
CS Child Support Service Income Mixed (should be negative)	Revenues or Fees Collected	7484B	\$0.00			
Expenditures						
Child Support Shared Overhead Expenditures	General Costs	7460	\$0.00			
CS Child Support Regular IV-D Dedicated Expenditures	General Costs	7461	\$1,576.81	\$1,576.81	0.250	\$0.00
CS Regular IV-D/NIVD Mixed Expenditures	General Costs	7462b	\$14,512.07	\$14,512.07	2.000	\$0.00
CS County Cooperative Agreements	General Costs	7474	\$290.59	\$290.59		
		Report Total	\$16,231.47			

The submission of this report certifies that the expenditures identified here claiming federal and state reimbursement are true and correct in the amounts stated, have not been reimbursed previously and represent actual and necessary costs of administering provisions of the contract.

	1												
Description		Jan 2023	Feb. 2023	Mar-22	Apr-22	May-22	Jun-22	Jul-22	Aug-22	Sep-22	Oct-22	Nov. 2022	Dec-22
													DOULL
Accounts Receivable													
A/R - Private	2	210,603.35	234,513.06	219,415.59	243,664.69	265,459.43	200 704 75	000 000 40	0.40, 470, 70		27.27.27.27.27.27.27.27.27.27.27.27.27.2		
A/R - Medicaid		258,753.60	213,925.11	209,429.51	208,062.79	217,980.37	280,704.75		242,179.72	227,468.49	219,777.32	228,335.49	195,894.65
A/R - Medicare Part A		83,508.07	320,103.96	157,391.39	177,485.97	268,909.93	215,547.57	215,473.62	220,636.43	192,332.65	176,076.42	192,292.43	347,903.20
A/R - Medicare Advantage		51,446.77	90,200.23	61,054.86	52,018.43	45,973.17	132,069.60 60,428.10	144,688.98	175,582.13	136,694.47	236,902.61	184,646.67	104,013.55
A/R - Medicare Part B		9,597.27	20,266.90	15,235.99	14,450.14	24,683.82	and the second second second second	50,157.62	39,092.17	60,347.90	59,480.95	81,424.37	131,448.74
A/R - Co Insurance Part A	10 <del>.</del>	76,397.24	79,405.52	75,673.47	86,874.96	24,003.82 92,980.42	11,163.77	20,071.11	12,430.28	12,641.98	11,552.77	16,924.13	7,110.63
A/R - Co Insurance Part B		3,742.53	6,191.60	6,559.29	6,811.33	6,679.36	75,583.44	57,222.34	68,186.37	70,194.65	73,199.05	79,693.98	68,107.65
A/R - Family Care	3	76,011.37	365,141.61	157,778.20	143,188.19	153,576.22	5,162.19	5,447.62	5,659.84	7,361.66	6,412.20	4,904.64	3,993.85
A/R - Respite		0.00	0.00	0.00	0.00	0.00	150,599.48	173,649.35	160,359.63	152,320.98	128,386.55	124,660.31	356,259.75
A/R - Patient Liability	5	51,076.32	48,793.76	55,657.03	56,186.68	61,422.70	0.00	0.00	0.00	0.00	0.00	0.00	0.00
A/R - Assisted Living		11,085.64	18,769.78	17,444.40	28,778.63		68,366.67	65,222.35	65,639.83	60,315.87	60,642.32	64,331.14	57,947.86
A/R Allowance for Doubtful Accts		(55,370.48)	(55,370.48)	(65,000.00)	(65,000.00)	12,950.17	30,706.12	4,489.22	24,860.98	24,491.76	15,340.99	19,756.77	13,605.40
		00,010.10/	(00,070.40)	(00,000.00)	(05,000.00)	(65,000.00)	(65,000.00)	(65,000.00)	(65,000.00)	(65,000.00)	(65,000.00)	(65,000.00)	(65,000.00)
	1,27	76,851.68	1,341,941.05	910,639.73	952,521.81	1,085,615.59	965,331.69	955,115.40	949,627.38	879,170.41	922,771.18	931,969.93	1,221,285.28
days revenue in AR		55.26	58.07	39.41	41.22	46.98	41.77	41.33	41.10	38.05	39.93	40.33	52.85
Family Retro	Care (24	44,670.23)	(244,670.23)									MCD Retro	(70,888.00)
expecte												expected	
Medical pymt(re			(191,893.00)										
March) Lien			(104,929.42)										
paid(Ma 2023)	arch												
2023)	1,0	031,882.10	800,448.40									Family Care	(040 500 55)
	10 <b>*</b> 0 40											Family Care Retro	(212,596.00)
		44.65	34.64									Expected	
			01.01										937,803.00

40.58

## SCHEDULE OF VOUCHERS - PINE VALLEY COMMUNITY VILLAGE

<b>RICHLAND</b>	COUNTY
-----------------	--------

## DATE: FEBRUARY, 2023

WE HEREBY CERTIFY THAT THE BOARD OF TRUSTEES OF THE COUNTY OF RICHLAND PINE VALLEY COMMUNITY VILLAGE HAVE ALLOWED AND AUDITED THE FOLLOWING CLAIMS. YOU ARE INSTRUCTED TO ISSUE A COUNTY-ORDER CHECK TO EACH PERSON NAMED BELOW THE AMOUNT SET OPPOSITE EACH NAME.

## SUMMARY OF CASH RECEIPTS AND EXPENSES

CASH RECEIPTS:	+ 719,507.31(\$191,893 Medicare pymts not rec'd until March)
Jrnl Entries: Crthouse	
Telephone/Internet:	- 91.71
HRA/FLEX & Annual Fees	- 343.00
Health Ins. Deduction	- 581.31
Mileage pd thru payroll	- 56.10
PAYROLL:	- 520,711.22
VOUCHERS	- 208,170.56
Cash Variance	- 10,446.59

Page 1 of 4 3/15/23 10:25 AM ApJournalCD

### Transactions Thru 02/28/2023

	Date	Check	Void	GL	Check	Check		ibution	y
Vendor	Entered	Date	Date	Month	Number	Amount	Account	Amount	Invoice ID
985 ALLIANT UTILITIES (W	P&L) (ALI	Li)							
Electrical service	2/2/23	2/2/23		2/23	9622	\$11,750.44	20010	\$11,750.44	02022023
561 PINE VALLEY EMERGE		ID (PINE\	/)					<b>.</b>	
Emergency and petty cash reimbursement	2/2/23	2/2/23		2/23	9623	\$713.90	20010	\$713.90	02022023
1094 WAL-MART (WALM) Walmart Purchases	2/2/23	2/2/23		2/23	9624	\$505.00	20010	\$505.00	02022023
2039 FRONTIER COMMUN	CATIONS	(FRONC	)	and the			and a second		
Phone for lift station	2/14/23	2/14/23	1201	2/23	9625	\$80.01	20010	\$80.01	02142023
2274 KWIK TRIP, INC. (KWI	IK)			Pres Ve			50010	<b>*•••••••••••••</b>	00140000
Gasoline purchases	2/14/23	2/14/23		2/23	9626	\$214.04	20010	\$214.04	02142023
560 PINE VALLEY HEALTH			TATION				00040	<b>#</b> 4.040.00	00140000
Trans bal from SNF to CBRF acct MS	2/14/23	2/14/23		2/23	9627	\$4,040.90	20010	\$4,040,90	02142023
650 R.C. MUNICIPAL UTILI	TIES (RC	MUN	· :	61	$\mathcal{F}(t_{i}) = t_{i}$		•	Providence and	
Waste water treatment		2/14/23	ه در ۲ مد	2/23	9628	\$2,139.75	20010	\$2,139.75	02142023
455 WE ENERGIES (WI GA	S) (WE)	( <b>1</b> )							
Gas service	• •	2/14/23		2/23	9629	\$1,219.68	20010	\$1,219.68	02142023
1841 CARDMEMBER SERV	ICES (CA	RD)							
Credit card purchases		2/16/23		2/23	9682	\$2,091.04	20010	\$2,091.04	02162023
4368 OMNI Technologies (	OMNI)								
Nurse call server upgrade	2/16/23	2/16/23		2/23	9683	\$5,926.00	20010	\$5,926.00	02162023
2057 PREMIER MEDICAL	TAFFING	SERVICI	ES (PRE	MM)					
1 week Contract RN	2/23/23	2/23/23		2/23	9684	\$3,225.00	20010	\$3,225.00	02232023
6192 GRAPETREE MEDIC	AL STAFF	ING (GRA	NPM)	e Heriji Stani sa Keriji		· ·		<b>A</b> ( <b>A A A A A</b>	
2 weeks contract CNA	2/23/23	2/23/23		2/23	9685	\$4,221.25	20010	\$4,221.25	02232023
1575 GENUINE TELECOM				CALC: N	·	#4 500 04	00040	¢1 600 01	02232023
Phone and TV service	2/23/23	2/23/23		2/23	9686	\$1,689.01	20010	\$1,689.01	02232023
9006 KRONOS INCORPOR					0007	\$964 DC	20010	\$864.96	12034495
Payroll software support	2/23/23	2/23/23		2/23	9687	\$864 <b>.9</b> 6	20010	\$004.30	1200 - 100
1387 U.S. CELLULAR (USC		-0/00/00		2/23	9688	\$231.16	20010	\$231.16	02232023
Cell phone bill	2/23/23			4 B	0000	φ201.10	20010	ja diga	
1411 AGING & DISABILITY			ER (AG	i <b>ND)</b> 2/23	9696	\$224.45	20010	\$224.45	02282023
	3/15/23	4		in fan	0000	YEE IT IS			
19 ADDED TOUCH FLORA	• •	2/28/23		2/23	9697	\$60.00	20010	\$60.00	02282023
Funeral flowers					0001	<b>***</b>			
2057 PREMIER MEDICAL S 2 weeks contracted RN		SERVICI	ES (PRE	2/23	9698	\$3,300.00	20010	\$3,300.00	02282023
		,,,,,,,,,,,,,,,,,,,,,,,,,,,,,,,,,,,,,,,						· .	
2703 BEN KOELSCH (KO Public Access sponsorship	•	2/28/23		2/23	9699	\$50.00	20010	\$50.00	02282023
2708 CENTER PHARMACY OTC Meds RS		) 3 2/28/23		2/23	9700	\$35.45	20010	\$35.45	02282023
*	2, 10,20								
2856 ORKIN INC (ORKIP) Pest control services	3/15/23	3 2/28/23		2/23	9701	\$85.00	20010	\$85.00	240068236
				•					

## Posted Cash Disbursements Journal **10010 Cash - Operating** Pine Valley Community Village (PV)

Page 2 of 4 3/15/23 10:25 AM ApJournalCD

#### Transactions Thru 02/28/2023

.

	Date	Check	Void	GL	Check	Check	Distri	bution	
Vendor	Entered	Date	Date	Month	Number	Amount	Account	Amount	Invoice ID
459 ARAMARK (ARAMA) Laundry services	3/15/23	2/28/23		2/23	9702	\$8,157.40	20010	\$8,157.40	02282023
5001 GUNDERSEN HEALTH Diagnostic fees (j		<b>i (GUNDL</b> 2/28/23	.)	2/23	9703	\$279.71	20010	\$279.71	02282023
5176 CINTAS CORP. (CINT) Floor mats for entrances	•	2/28/23		2/23	9704	\$199.41	20010	\$199.41	02282023
6145 OAK MEDICAL SC (O Medical director fee	•	2/28/23		2/23	9705	\$1,200.00	20010	\$1,200.00	02282023
6173 ROCKET INDUSTRIAI Dietary Chemicals	•	2/28/23		2/23	9706	\$413.92	20010	\$413. <u>9</u> 2	02282023
6192 GRAPETREE MEDICA Two contracted CNA's two weeks		ing (GRA 2/28/23	PM)	2/23	9707	\$8,676.25	20010	\$8,676.25	02282023
6257 CIVIC MEDIA (CIVIM) WRCO radio advertising	3/15/23	2/28/23		2/23	9708	\$724,00	20010	\$724.00	. 02282023
6262 SARA SUARDINI (SU) Dietary consultant	-	2/28/23		2/23	9709	\$1,071.00	20010	\$1,071.00	02282023
6265 ADVANTIS MEDICAL 4 weeks contracted staff, 1 LPN 2 CNAs		<b>g (Advan</b> 2/28/23	1)	2/23	9710	\$21,778.00	20010	\$21,778.00	02282023
914 PHILLIPS TOTAL CAR Pharmacy and IV charges		ACY, INC 2/28/23	. (PHILL	l) 2/23	9711	\$8,151.60	20010	\$8,151.60	02282023
3060 ABILITY NETWORK, I Medicare billing service		l) 2/28/23		2/23	9712	\$353.18	20010	\$353.18	23M-0022457
1308 AEGIS THERAPIES, II Therapy charges	•	<b> )</b> 2/28/23		2/23	9713	\$38,146.13	20010	\$38,146.13	02282023
2760 AMERICAN HEALTHT Accounting & nursing software support		2/28/23		2/23	9714	\$2,530.90	20010	\$2,530.90	J23020264042
4228 AMERICAN DO IT CE Dietary Bulletin Board	•	<b>IER)</b> 2/28/23		2/23	9715	\$17.58	20010	\$17.58	21171/2
4032 BRIGGS HEALTHCAF Physician's Telephone order				2/23	9716	\$232.30	20010	\$232.30	02282023
169 CALLCARE (CALL) Wheelchair Anti-rollback device	3/15/23	2/28/23		2/23	9717	\$173.91	20010	\$173.91	1531359
151 CHITWOOD ELECTRIC Heat pump motors (2)		(CHIT) 2/28/23		; 2/23	9718	\$446.52	20010	\$446,52	02282023
2952 COMMUNITY SERVIC Psychologist services		C. (COMM 2/28/23	U)	2/23	9719	\$420.00	20010	\$420.00	02282023
1217 DALCO (DALC) Housekeeping chemicals & supplies	3/15/23	2/28/23		2/23	9720	\$1,818.69	20010	<b>\$1,</b> 818.69	02282023
2181 DIRECT SUPPLY (DIF Brake lock assemblies for beds		2/28/23		2/23	9721	\$231.92	20010	\$231.92	31607054

## **Posted Cash Disbursements Journal** 10010 Cash - Operating Pine Valley Community Village (PV)

Page 3 of 4 3/15/23 10:25 AM ApJournalCD

### Transactions Thru 02/28/2023

	Durfe	Chask	17.2.1	01	Chash	Ch h	<b>D</b> .			
Vendor	Date Entered	Check Date	Void Date	GL Month	Check Number	Check Amount	Distr Account	ibution Amount	Invoice ID	
2214 EZ WAY INC (EZWA)										
Slings for lifts	3/15/23	2/28/23		2/23	9722	\$849.10	20010	\$849.10	2081261	
2117 FITZSIMMONS HOSPI			T7)			<i><b>Q</b></i> <b>(0</b> )	20010	\$640.10	2001201	
Beds & mattresses		2/28/23	12)	2/23	9723	\$417.50	20010	\$417.50	02282023	
354 HYNEK PRINTING LLC						<i><b>4</b>11100</i>	20010	φ117.00	02202020	
nurshing schedules	3/15/23	2/28/23		2/23	9724	\$19.25	20010	\$19,25	00071554	
187 KRAEMER'S WATER S			B.J.)	-,	0741	<b><i><i>q</i></i></b> 10120	20010	<b>\$10.20</b>	00071304	
Water softner service	-	2/28/23	wi y	2/23	9725	\$550.22	20010	\$550.22	02282023	
4205 KRUSE, DIANA MD (K	RUS)			,		+		<b>FOOTE</b>	02202020	
jc 02/23/23		2/28/23		2/23	9726	\$474.10	20010	\$474.10	02282023	
2612 LAMP RECYCLERS, II							20010	<i><b>Q</b></i> (1) (1) (0)	ULLOLOLO	
Biohazardous waste disposal	, ,	2/28/23		2/23	9727	\$229,56	20010	\$229,56	02282023	
212 LAND & WHEELS (LAN				· .				VAL DIGU	ULLULULU	
Wheels for EZ lifts	3/15/23	2/28/23		2/23	9728	\$215.87	20010	\$215,87	377061	
4647 LANGE MEDICAL, LLO								<b>QR</b> ( <b>D</b> ( <b>D</b> )	011001	
Pads for chair alarms	3/15/23			2/23	9729	\$988.07	20010	\$988.07	1691	
LIQUI-SYSTEMS, INC. (LIQU	'n	,			. *		10010	4000101	1001	
Repair kit for chlorine pump	3/15/23	2/28/23		2/23	9730	\$217.25	20010	\$217.25	20534	
4204 MARTIN BROTHERS	USTRIBUT	TING (MA	RT)					4 m / / 1 - 0	20004	
Food and dietary puchases	3/15/23	•	,	2/23	9731	\$21,179.91	20010	\$21,179.91	02282023	
1966 MCKESSON MEDICAL			KE)						01102020	
Medical supplies	3/15/23	•	···,	2/23	9732	\$10,444.39	20010	\$10,444.39	02282023	
990 MOBILEX USA (MOBI)								· · · · · ·		
Mobile x-ray service	3/15/23	2/28/23		2/23	9733	\$257.46	20010	\$257,46	02282023	
1806 NATIONAL PEN CO. LI	LC (NATIC	וכ								
Promotional pens,	3/15/23	•		2/23	9734	\$1,327.40	20010	\$1,327.40	02282023	
sunglasses, bags				20	. *					
754 NETWORK SERVICES (		• •								
Housekeeping and nursing supplies	3/15/23	2/28/23		2/23	9735	\$3,154.19	20010	<b>\$3,15</b> 4.19	02282023	
5120 NORTHWEST RESPIR	ATORY SE	RVICES	NORTH	n						
Oxygen, bipaps,	3/15/23		luoitti	2/23	9736	\$1,776.23	20010	\$1,776.23	02282023	
concentrators										
2379 PAN-O-GOLD BAKING		•	)					1 - M		
Bread and buns	3/15/23	2/28/23		2/23	9737	\$361.76	20010	\$361.76	02282023	
1295 PELLITTERI WASTE S	-									
Data shredding	3/15/23	2/28/23		2/23	9738	\$143.19	20010	\$143.19	313249	
5086 PERFORMANCE HEAL	•	,								
OT Supplies	3/15/23	2/28/23		2/23	9739	\$77.53	20010	\$77.53	IN96118406	
1364 PINE VALLEY H&R RE		•	ETRUS	•		<b>.</b>		<b>.</b>		
Resident trust deposits	3/15/23	2/28/23		2/23	9740	\$2,987.30	20010	\$2,987.30	02282023	
1774 RHYME BUSINESS PR		• •				<b>.</b> .				
Copler services	3/15/23	2/28/23		2/23	9741	\$781.47	20010	\$781.47	AR618226	
222 RICHLAND HOSPITAL, I	INC. (HOS	P)								

#### Transactions Thru 02/28/2023

	Date	Check	Void	GL	Check	Check	Disti	ibution	
Vendor	Entered	Date	Date	Month	Number	Amount	Account	Amount	Invoice ID
Diagnostic fees	3/15/23	2/28/23		2/23	9742	\$4,942.00	20010	\$4,942.00	02282023
648 SHOPPING NEWS (SH	IOP)								
Shopping news ads	3/15/23	2/28/23		2/23	9743	\$1,047.70	20010	\$1,047.70	02282023
807 TOWN & COUNTRY T.	V. (TOWN8	k)							
4 TV remotes	3/15/23	2/28/23		2/23	9744	\$159.75	20010	\$159.75	02282023
4598 TOWN & COUNTRY S	SANITATIO	N, INC. (1	rown)						
Trash removal	3/15/23	2/28/23		2/23	9745	\$1,052.54	2001 <b>0</b>	\$1,052.54	02282023
4362 TRANE U.S. INC. (TR	AN)								
Service Contract	3/15/23	2/28/23		2/23	9746	\$2,683.00	20010	\$2,683.00	313366824
2437 UNITHERM, INC. (UN	IITH)			· .					
Thermal clothing labels	3/15/23	2/28/23		2/23	9747	\$247.68	20010	\$247.68	B41734
902 WALSH'S ACE HARD	WARE (WA	LS)							
Maintenance supplies and copy paper	3/15/23	2/28/23		2/23	9748	\$226.68	20010	\$226.68	02282023
4341 WI DEPT OF JUSTIC	E (WIJUST	)			i.				
Background checks	3/15/23	2/28/23		2/23	9749	\$70.00	20010	\$70.00	02282023
2223 WI DEPT. OF HEALTH	H & FAMIL	Y SERVIC	ES (WID	OHFS)					
Bed tax	3/15/23	2/28/23		2/23	9750	\$13,600.00	20010	\$13,600.00	02282023
	1.1.1.1				-	\$208,170.56	_	\$208,170.56	
	1				-	\$208,170.56	-	\$208,170.56	

Total Manual Checks	\$0.00
Total Voided Checks	\$0.00
Total Computer Checks	\$208,170.56

End of Month	Data	2023

Month:	Feb-23	SNF													Medicare	Medicare
wonth.	SNF		CBRF	CBRF	Chic										& Med Adv	& Med Adv
	Budget	Average			SNF	CBRF	SNF	CBRF	SNF	CBRF	SNF	CBRF	SNF	CBRF	Average	budget
	buuget	Census	Budget	Ave Cens	u Admissions	Admission	n Discharges	Discharge	Deaths	Death	D/C Home	D/C home	D/C Other	D/C other	Census	days
JAN	71	65	14.75	14	9	0	4	1	2	1	3	0	1	1	15	10
FEB	71	64	14,75	15	11	3	8	0	3	0	6	0	2	0	13	10
MAR	71		14.75								52			0	10	10
APRIL	71		14.75													10
MAY	71		14.75													10
JUNE	71		14.75													10
JULY	71		14.75		(H											10
AUG	71		14.75						29							10
SEPT	71		14.75													10
OCT	71		14.75													10
NOV	71		14.75													10
DEC	71		14.75													10
																10
Total		129		29	20	3	12	1	5	1	9	0	3	1	28	
2023 Mor	nth Avg	65.0		14.5	10.0	1.5	6.0	0.5	2.5	0.5	4.5	0.0	1.5	0.5	14.0	
2022 Tota	ıl	804		184	99	5	76	2	26	3	65	1	11	1	135	
2022 Mon	th Avg	67		15.3	8.3	0.4	6.3	0.2	2.2	0.3	5.4	0.1	0.9	0.1	11.3	
	7								1000	2.5		0.1	0.5	0.1	11.3	

10

NOTE: CBRF Budget includes 12.75 Private Pay and 2 FC Pay

## **2023 Pine Valley Community Village Census**

Month	Beginning	End	High	Low	Average	CBRF Avg
January	62	66	67	61	65	14
February	66	64	68	63	64	15
March		· · ·				
April						
Мау	· · · · · · · · · · · · · · · · · · ·					
June			•			
July						
August						
September						
October			· ·			
November				**************************************		
December						



**Pre-audit** 

## PINE VALLEY COMMUNITY VILLAGE

FINANCIAL STATEMENTS

**FEBRUARY 2023** 

DISTRIBUTION:

t

RICHARD MCKEE MARTY BREWER DON SEEP STEVE WILLIAMSON KEN RYNES BARB VOYCE PAT RIPPCHEN TOM RISLOW

AVERAGE CENSUS64MEDICARE/MED ADVANTAGE13CBRF15

## Balance Sheet as of 2/28/23 Pine Valley Community Village (PV)

н 1

Page 1 of 3 03/15/23 1:57 PM GLBalShtLandscape

Account	Description	Amount	
10000	Assets		
10003	Current Assets		
10050	Patient Trust Funds		
10060	Patient Trust Fund - Checking	11,904.06	
10065	Patient Trust Fund-Cash	500.00	
		12,404.06	
10090	Accounts Receivable		
10100	A/R - Private	234,513.06	
10200	A/R - Medicaid	213,925.11	
10300	A/R - Medicare Part A	320,103.96	
10350	A/R - Medicare Advantage	90,200.23	
10400	A/R - Medicare Part B	20,266.90	
10500	A/R - Co Insurance Part A	79,405.52	
10600	A/R - Co Insurance Part B	6,191.60	
10650	A/R - Family Care	365,141.61	
10850	A/R - Patient Liability	48,793.76	
10860	A/R - Assisted Living	18,769.78	
12000	A/R Allowance for Doubtful Accts	(55,370.48)	
		1,341,941.05	
14000	Inventory		
14100	Supplies - Medical	39,413.71	
14200	Supplies - Dietary	14,928.66	
14300	Supplies - Housekeeping	2,895.68	
14350	Supplies - Laundry	763.59	
14400	Supplies - Maintenance	1,648.19	
14550	Supplies - Office	1,560.46	
		61,210.29	
15000	Prepaid Expenses		
15100	Prepaid - Expenses	6,000.00	
15200	Prepaid - Insurance	125,735.52	
		131,735.52	
	Total Current Assets		1,547,29
10005	Cash		
10010	Cash – Operating (\$3,674,147.50 - \$489,075 loan interest pymts = \$3,185,072.50)	3,185,072.50	

## Balance Sheet as of 2/28/23 Pine Valley Community Village (PV)

1

Page 2 of 3 03/15/23 1:57 PM GLBalShtLandscape

	Amount	Description	Account
	1,025,269.55	Cash-Designated Fund-Capital Impr	10040
4,211,167.0		Total Cash	
		Fixed Assets	16000
	7,904.18	Land	16010
	269,545.05	Land Improvements	16020
	11,911,041.65	Buildings	16100
	4,781,927.79	Building Improvements	16110
	383,045.16	Fixed Equipment	16130
	1,585,377.93	Movable Equipment	16140
	56,253.98	Transportation Equipment	16150
	69,331.41	Minor Equipment	16160
	55,687.34	CBRF Land Improvements	16161
	2,960,204.16	CBRF Buildings	16162
	1,018,083.03	CBRF Building Improvements	16163
	17,423.76	CBRF Fixed Equipment	16164
	188,816.25	CBRF Moveable Equipment	16165
	(92,472.51)	Accum.Dep Land Improvements	16170
	(2,142,446.41)	Accum.Dep Building	16500
	(3,173,820.53)	Accum.Dep Building Improvements	16550
	(142,258.74)	Accum.Dep Fixed Equipment	16650
	(1,141,993.24)	Accum.Dep Movable Equipment	16700
	(13,032.29)	Accum.Dep Transportation Equip.	16750
	(69,331.41)	Accum.Dep Minor Equipment	16800
	(16,210.66)	Accum.DepCBRF Land Improv	16810
	(531,842.85)	Accum.DepCBRF Building	16815
	(643,288.96)	Accum.DepCBRF Building Improv	16820
	(11,743.08)	Accum.DepCBRF Fixed Equipment	16825
	(128,632.22)	Accum.DepCBRF Movebale Equipment	16830
	6,253.83	Construction in Progress	16850
15,203,822.0		Total Fixed Assets	
		Other Assets	18000
	1,583,852.00	Net Pension Asset	18001
	2,625,675.00	DOR-Projected vs Actual Experience	18004
	197,999.00	LRLIF DOR-Changes of Actuarial Assump	19005
4,407,526.		Total Other Assets	
\$26,158,881.		Total Assets	

## Balance Sheet

Page 3 of 3 03/15/23 1:57 PM GLBalShtLandscape

## *as of 2/28/23* Pine Valley Community Village (PV)

١

.

	Amount	Description	Account
		Liabilities and Equity	20000
	475,543.00	Net OPEB Liability-Life Ins.	19001
		Current Liabilities	20005
	255,260.30	Accrued Payroll	20200
	255,136.10	Accrued Vacation Pay	20210
	255,745.10	Accrued Sick Pay	20220
	5,354.31	Accrued Other Expense	20230
	176,520.00	Accrued Interest	20240
	(5,060.36)	Resident Refunds/adjustments	21510
	11,904.06	Resident Trust - Checking	21540
	500.00	Resident Trust - Cash	21545
955,35		Total Current Liabilities	
		Long Term Liabilities	25000
	8,495,000.00	Long Term Debt-2015 GO Bond - 10 mil	25011
	7,530,000.00	Long Term Debt-2016 GO Bond - 10 mil	25013
16,025,00		Total Long Term Liabilities	
		Other Liability	26000
	293,480.75	Premium on Bonds	25200
	3,468,156.00	DIR-Projected & Actual Invest Earnings	26003
3,761,63		Total Other Liability	
	77,529.00	LRLIF DIR-Proj vs Act Invest Earnings	27003
		Equity	30000
	23,443,045.21	Contribution Capital-Richland County	30010
	76,254.01	Contribution Capital-By Grants	30100
	(18,525,380.45)	Retained Earnings(deficit)	30800
	(130,105.44)	Current Earnings	30900
4,863,81		Total Equity	
\$26,158,88		Total Liabilities and Equity	

*Statement of Operations* Pine Valley Community Village (PV) 2/1/23 to 2/28/23

Actual         Budget         Drg         Actual         Budget         Actual         Budget         Drg         Strigs         Strigs <thstrigs< th=""> <thstrigs< th=""> <thstr< th=""><th>Month</th><th>Month</th><th>Month</th><th>PPD</th><th>PPD</th><th></th><th></th><th></th><th>YTD</th><th>YTD</th><th>YTD</th><th>PPD</th><th>PPD</th></thstr<></thstrigs<></thstrigs<>	Month	Month	Month	PPD	PPD				YTD	YTD	YTD	PPD	PPD
T72,056         15'200         8.823         65:220         772.00         4000         Medicare Part A         307,040         333,840         67:200         677.238         677.200           75,056         15'466         14000         178.90         176.4         40005         Firehouse         44.595         122.00         7005         Firehouse         44.595         120.00         7005         Firehouse         44.595         140.986         120.772         21.606         70.122         70.98         127.12         77.64         42.20         77.63         120.167         77.128         77.610         120.167         120.167         120.167         120.167         120.167         120.170         145.95         120.177         131.94         20.167         131.94         120.168         120.170         131.94         120.163         120.177         131.94         120.168         120.170         131.94         130.94         130.94         13.95         130.94         13.95         13.95         30.453         200.575         30.400         15.35.38         30.400         15.35.38         30.401         15.35.38         30.403         15.775           13.040         1.350         1.109         1.55.3         30.400         15.35.35	Actual	Budget	Diff	Actual	Budget		Account		Actual	Budget	Diff	Actual	Budget
76,466         61,486         14,200         177,89         177,89         177,89         177,89         177,89         120,00         14,638         122,972         22,072         21,008         11,12         22,001           108,806         123,088         14,882         333,76         220,01         4600         Family Care         24,433         220,075         316,04         340,03           108,806         123,088         14,882         333,76         220,01         6000         Family Care         24,433         220,075         316,04         340,03           200,77         30,665         33,665         626,69         250,005         1000         Medicare Avantage         93,733         80,733         334,38         304,82         276,07           30,404         1,669         41,000         5,860         0,81<5001	2,227	2,394	167 *	80	86	40000	Revenue	Days	4,682	5,052	370 *	79	86
12.00         7/06         7/06         12.00         1700         CBF - Family Care         14.868         14.8	170,105	161,280	8,825	563.26	576.00	40005	Medicare Part A		397,040	339,840	57,200	571.28	576.00
102.060         123.663         14.622         333.76         270.04         4000.5         Family Care         244.883         200.844         16.001         *         341.12         277.0.4           105.573         57.346         44.225         330.37         341.35         500.6         Provine SVF         560.09         170.07         64.72.0         315.04         434.03         278.07         334.83         2	75,496	61,486	14,010	178.90	175.67	45005	CBRF - Private Pay		144,598	122,972	21,626	170.12	165.06
110.57.9         57.348         44.225         203.37         341.36         50005         Private         205.000         120.370         84.720         315.04         340.03           250.575         301.467         50.982         266.07         50005         Medical MPT         646.781         635.225         88.445         334.33         276.07           38.455         626.69         56005         Medicar Advantage         33.73         34.04         340.00         115.99         340.00         115.99         340.00         115.99         340.00         115.99         340.00         115.99         340.00         115.99         340.00         115.99         340.00         115.99         340.00         115.91         356.38         364.27         346.38         304.27           777.481         733.965         43.520         349.12         305.63         500         362.18         1.808.01         115.91         315.04         315.01         315.04         315.01         315.01         315.01         315.01         315.01         315.01         315.01         315.01         315.01         315.01         315.01         315.01         315.01         315.01         315.01         315.01         315.01         315.01         3		7,056	7,056 *		126.00	47005	CBRF - Family Care			14,868	14,868 *		126.00
250.575         301.467         90.982         326.89         276.07         51003         Medical SNF         546.781         635.226         84.445         334.83         276.07           38.865         36.855         626.69         55005         Medicare Advantage         93.783         93.783         93.783         888.65           13.049         1.9,00         4.678         *         80005         Medicare Arta B         23.420         39.400         115.800         *           13.049         1.9,90         4.4578         *         300.68         Total Revenue         13.616         1.557.160         131.301         336.83         304.27           777.481         723.995         43.526         5.000         Activities         25.816         26.212         366         5.51         5.57           13.601         11.860         11.860         11.841         13.84         138.41         50.000         Social Services         35.422         43.166         7.643         6.55           258.54         271.179         1.615         14.34         138.41         60000         Medical Supplies         25.422         43.166         7.664         7.58         8.54           10.207         21.525	108,806	123,668	14,862 *	333.76	276.04	48005	Family Care		244,583	260,584	16,001 *	341.12	276.04
38.85         33.855         626.69         5005         Medicare Part B         23.425         39.703         99.793         689.65           15.022         19,700         4.878         5.86         0.81 6900         15.890         5         39.400         15.890         5         0.77           777.481         733.955         44.528         349.12         305.53         Toll Revenue         1.684.461         1.557.180         131.301         396.38         304.27           colspan="4">colspan="4"colspan="4">colspan="4"colspan="4">colspan="4"colspan="4">colspan="4"colspan="4">colspan="4"colspan="4"colspan="4">colspan="4"colspan="4"colspan="4">colspan="4"c	105,573	57,348	48,225	303.37	341.36	50005	Private SNF		205,090	120,370	84,720	315.04	340.03
15.022         19,700         48,78         1.000         5800         Medicare Part B         23,420         39,400         15,980         *           13,049         1,950         11,999         5.86         0.81 59001 Other Rownue         13,155         3,900         9,235         2,81         0,77           777,481         733,955         43,525         5.40         5.25         1000 Activities         25,616         26,212         396         5.51         5.19           13,861         12,572         554         5.40         5.25         6100 Activities         25,616         26,212         396         5.51         5.97           13,860         11,893         1,854         199         6.15         5.60         2000 Other Rovinse         30,213         28,676         537         6.45         5,87           18,001         14,25         1,382         1,382         133.1         437         6000 Other Rovinses         96,43         87,765         8,278         20,514         17.37           7,965         3,981         2,616         3.31         4.17         6000 Other Provinsed Services         96,043         87,765         8,278         20,514         17.37           7,965         3,	250,575	301,467	50,892 *	326.69	276.07	51005	Medicaid SNF		546,781	635,226	88,445 *	334.83	276.07
13,049         1,950         1,099         5.86         0.81 5900         Other Revenue         13,155         3,900         9,255         2.81         0.77           777,481         733,065         45,528         349,12         306,55         Toll Revenue         1,668,461         1,537,160         131,501         356,36         304,27           12,018         12,572         554         5.40         5.26         1000         Activities         2,5,816         282,676         537         6.45         5.57           289,664         271,179         16,16         143,44         1364         13000         Nursing         55,462         43,166         7,684         7,58         8,54           40,21         4,2633         1,377         17,81         6500         Other Purchased Services         96,043         87,765         82,278         20,51         17,73           7,305         9,861         2,616         3,31         4.17         6000         Purchased Services         96,043         87,765         82,273         20,51         17,73           7,305         9,861         3,31         2,767         70,000         Nursing Administration         13,377         13,248         292         2,251	38,855		38,855	626.69		55005	Medicare Advantage		93,793		93,793	689.65	
T77,48         T733,65         43,526         349,12         366,56         Total Revenue         1,666,461         1,537,160         131,301         356,36         304,27           12,018         12,572         554         5.40         5.28         6100         Advites         25,816         262,212         396         5.51         5.19           13,891         13,880         199         6.15         5.68         6200         Sort/size         30,213         28,676         537         6.45         5.87           266,964         271,179         16.15         149,34         136,41         63000         Nursing         587,457         577,022         10,435         153,30         137,75           16,207         21,532         5,325         7.28         899         64000         Parmacy         17,397         20,994         3,607         3.71         4.16           16,207         14,263         1,557         0.0         0.0         0.0         0.0         0.6         0.6           16,820         1,425         195         0.33         4.17         6000         Numary         13,327         13,248         29         2.84         2.82           4,9890         5,2	15,022	19,700	4,678 *			58005	Medicare Part B		23,420	39,400	15,980 *		
6000         OPERATING EXPENSE           12,018         12,572         554         5.40         5.26         61000         Activities         25,816         26,212         396         5.51         5.19           13,091         13,880         189         6.15         5.80         62000         Social Services         30,213         29,676         557         6.45         5.67           229,564         271,179         1.615         149,34         136.41         63000         Nursing         557,457         577,022         119,435         153.30         137.75           14,021         24,539         1,382         19.77         17.81         65000         Other Provision         35,482         43,166         7,684         7,58         8,245           14,021         1,425         195         0.73         0.06         6500         Physicinic Care         2,820         2,800         3,007         3,71         4,16           1,820         1,425         396         30         0.60         0.58         5,32         114,108         8,716         22,51         2,251         2,251         2,251         2,251         2,251         2,251         2,251         2,251         2,251         2	13,049	1,950	11,099	5.86	0.81	59001	Other Revenue		13,155	3,900	9,255	2.81	0.77
12,018       12,572       554       5.40       6.25       6100       Activities       25,816       262,212       336       5.51       5.57         120,957       271,179       1,815       149,34       136,41       6300       Nursing       567,457       577,7022       10,435       153,30       113,775         16,007       21,532       5,325       7,28       8.99       6400       Medical Supplies       35,482       43,166       7,684       7,675       8,278       20,591       11,737       7,316       6,092       3,607       3,711       4,16       16,592       3,697       3,711       4,16       1,527       13,248       29       2,244       2,622       4,628       4,628       3,683       3,701       3,85       3,71       7000       Nursing Administration       13,277       13,248       29       2,244       2,252       2,258       3,531       142       8,24       7,57       1,63 <td>777,481</td> <td>733,955</td> <td>43,526</td> <td>349.12</td> <td>306.58</td> <td>Total R</td> <td>evenue</td> <td></td> <td>1,668,461</td> <td>1,537,160</td> <td>131,301</td> <td>356.36</td> <td>304.27</td>	777,481	733,955	43,526	349.12	306.58	Total R	evenue		1,668,461	1,537,160	131,301	356.36	304.27
13,891       13,880       199       6.15       5.80       62000       Social Services       30,213       29,676       5.37       6.45       5.87         269,664       271,179       1,615       149.34       138.41       63000       Nursing       567,677       577,02       10,435       153.30       137.75         16,207       21,532       5,225       7.28       6.99       64000       Metical Supplies       35,482       43,166       7.684       7.58       8.77       2.051       17.37         7,856       9,891       2,816       3.31       4.17       7.77       6000       Physician Care       2,820       2,850       30       0.60       0.56         6,982       6,624       3569       3.13       2.77       7000       Nursing Administration       13,277       13,448       2.9       2.244       2.262       2.850       30       0.60       0.56         6,982       6,624       3509       3.74       7000       Landry       16,5791       174,00       1,109       3.54       2.257       2.284       2.292       2.66       30       0.60       0.56       3.54       2.677       4.767       14.102       13,197       1,200						60000	OPERATING EXPENSE						
289,64         271,179         1,815         149,34         136,41         63000         Nursing         587,457         577,022         10,435         *         153,30         137.75           16,207         21,532         5,325         7.28         8.99         64000         Medical Supplies         35,482         43,166         7.684         7.58         8.54           44,021         42,639         1,382         *         19,77         17,61         6000         Pharmacy         17,387         20,994         3,607         3,71         4,16           1,620         1,425         195         0,73         0.60         66500         Physician Care         2,820         2,850         30         0.60         0.56           6,982         6,824         336         3,74         7000         Lundry         16,731         119,93         3,54           49,890         52,774         2,884         22,40         22,04         6000         Detany         106,392         114,108         8,716         22,51         22,51           18,64         18,870         2,014         7,43         7,76         7000         Plant & Maintenance         36,642         44,700         8,718         7,70 <td>12,018</td> <td>12,572</td> <td>554</td> <td>5.40</td> <td>5.25</td> <td>61000</td> <td>Activities</td> <td></td> <td>25,816</td> <td>26,212</td> <td>396</td> <td>5.51</td> <td>5.19</td>	12,018	12,572	554	5.40	5.25	61000	Activities		25,816	26,212	396	5.51	5.19
16,207       21,532       5,325       7,28       8.99       64000       Medical Supplies       35,482       43,166       7,684       7,58       8.54         44,021       42,639       1,382       19,77       17,81       65000       Other Purchased Services       96,043       87,765       62,78       20,51       17,37         7,385       9,861       2,616       3,31       4,17       66000       Physician Care       2,820       2,850       30       0,60       0,56         6,982       6,624       386       3,13       2,77       67000       Nursing Administration       13,277       13,248       29       2,84       2,244       2,269         8,580       8,950       370       3,85       3,74       70000       Laundry       16,791       17,900       1,109       3,59       3,54         18,644       18,972       508       8,29       7,92       71000       Housekeeping       38,569       38,731       142       8,24       7,67       8,86         14,102       13,196       906       6,633       5,51       72500       Uillities       28,784       26,332       2,382       6,15       5,222       2,357       2,000       35	13,691	13,880	189	6.15	5.80	62000	Social Services		30,213	29,676	537 *	6.45	5.87
44,021         42,639         1,32         19,77         17,81         65000         Other Purchased Services         96,043         87,765         8,278         20,51         17,37           7,365         9,981         2,616         3,31         4.17         66000         Pharmacy         17,37         20,994         3,607         3,71         4,16           6,982         6,624         358         3,13         2.77         67000         Nursing Administration         13,227         13,248         2.9         2,244         2,261           49,890         52,774         2,884         22,40         22,04         69000         Detary         105,392         114,108         8,716         22,051         2,2,51         2,2,51         2,2,51         2,2,51         2,2,51         2,2,51         2,2,51         2,2,51         2,55         30         0,60         0,56         5,37         1,327         13,248         2.9         2,24         2,624         2,624         2,625         2,357         1,06         8,51         7,50         10,079         3,54         4,7,60         8,718         7,70         8,86         5,37         1,61         1,079         3,54         4,7,60         8,718         7,70 <td< td=""><td>269,564</td><td>271,179</td><td>1,615</td><td>149.34</td><td>136.41</td><td>63000</td><td>Nursing</td><td></td><td>587,457</td><td>577,022</td><td>10,435 *</td><td>153.30</td><td>137.75</td></td<>	269,564	271,179	1,615	149.34	136.41	63000	Nursing		587,457	577,022	10,435 *	153.30	137.75
7.385       9.981       2.616       3.31       4.17       68000       Pharmacy       17.387       20.994       3.607       3.71       4.16         1.620       1.425       195       0.73       0.60       66500       Physician Care       2.820       2.850       30       0.60       0.56         6.982       6.624       358       3.13       2.77       6700       Nursing Administration       13.277       13.248       29       2.84       2.251       22.59         8,800       5.2,774       2.884       2.240       22.04       6900       Dietary       105.392       114.108       8.716       22.51       22.59         8,800       8,950       370       3.85       3.74       7000       Laundry       16.791       17,900       1,109       3.59       3.54         18,464       18,972       506       8.29       7.92       71000       Hats Maintenance       36.642       44.760       8.718       7.70       8.86         14,102       13,196       906       6.33       5.51       7200       Plata Maintenance       26.374       27.105       732       5.63       5.37         14,102       13,196       163       5.4	16,207	21,532	5,325	7.28	8.99	64000	Medical Supplies		35,482	43,166	7,684	7.58	8.54
1.620       1.425       195       0.73       0.60       6600       Physician Care       2.820       2.820       2.840       2.244       2.62         49,980       52,774       2.884       22.40       22.04       6000       Dietary       105,392       114,108       8.716       22.51       2.844       2.62         49,980       52,774       2.884       22.40       22.04       69000       Leury       105,392       114,108       8.716       22.51       22.59       3.34         18,644       18,972       506       8.29       7.92       71000       Hausteeping       38.589       38.731       142       8.24       7.67         16,556       18,570       2.014       7.43       7.76       72000       Plant & Maintenance       36.042       44.760       8.718       7.70       8.86         2,357       2.000       357<*	44,021	42,639	1,382 *	19.77	17.81	65000	Other Purchased Services		96,043	87,765	8,278 *	20.51	17.37
6,992       6,624       358       3.13       2.77       67000       Nursing Administration       13,277       13,248       29       2.84       2.62         49,890       52,774       2,884       22.40       22.04       6900       Dietary       105,392       114,108       8.716       22.51       22.59       3.54         8,580       8,950       370       3.85       3.74       7000       Laundry       16,791       17,900       1,109       3.59       3.54         18,646       18,870       2,014       7.43       7.76       7200       Plant & Maintenance       36,042       44,760       8.718       7.70       8.86         14,102       13,196       906       6.63       5.51       72500       Utilities       28,784       26,392       2,392       6.15       5.22         2,357       2,000       36.77       1.06       0.84       7266       58ewer Plant       4,268       4,000       266       0.91       0.79         12,048       12,211       163       5.41       5.10       7200       Reards       9.957       9,632       325       2.13       1.91         31,070       29,946       1,124       7.362	7,365	9,981	2,616	3.31	4.17	66000	Pharmacy		17,387	20,994	3,607	3.71	4.16
do.b.         b.b.         b.b. <t< td=""><td>1,620</td><td>1,425</td><td>195 *</td><td>0.73</td><td>0.60</td><td>66500</td><td>Physician Care</td><td></td><td>2,820</td><td>2,850</td><td>30</td><td>0.60</td><td>0.56</td></t<>	1,620	1,425	195 *	0.73	0.60	66500	Physician Care		2,820	2,850	30	0.60	0.56
8,950       370       3.85       3.74       70000       Laundry       16,791       17,900       1,109       3.59       3.54         18,464       18,972       508       8.29       7.92       71000       Housekeeping       38,589       38,731       142       8.24       7.67         16,556       18,570       2.014       7.43       7.76       72000       Plant & Maintenance       36,042       44,760       8,718       7.70       8.869         14,102       13,196       906       6.33       5.51       72500       Utilities       28,74       26,392       2,392       6.15       5.22         2,357       2,000       357       1.06       0.84       72865       Sewer Plant       4,268       4,000       266       0.91       0.79         12,048       12,211       163       5.41       5.10       72000       Accounting       26,374       27,105       732       5.63       5.37         4,154       4,036       118       1.87       1.69       73000       Accounting       64,740       66,260       1,520       76.16       8.84         13,070       29,946       1,124       73.62       35.17       7200	6,982	6,624	358 *	3.13	2.77	67000	Nursing Administration		13,277	13,248	29 *	2.84	2.62
18,464       18,972       508       8,29       7.92       7100       Houskeeping       38,589       38,731       142       8,24       7.67         16,556       18,570       2,014       7.43       7.76       72000       Plant & Maintenance       36,642       44,760       8,718       7.70       8.86         14,102       13,196       906       6.33       5.51       72000       Plant & Maintenance       36,642       44,760       8,718       7.70       8.86         14,102       13,196       906       6.33       5.51       72000       Plant & Maintenance       36,642       44,760       8,718       7.70       8.86         12,048       12,211       163       5.41       5.10       7290       Accounting       26,374       27,105       732       5.63       5.37         4,154       4,036       118*       1.87       1.69       7300       Medical Records       9,957       9.632       325       2.13       1.91         31,070       29,946       1,124       73.62       85.56       7300       Medical Records       9,957       9.632       322,642       13,204       66.09       63.86         10,870       17,431 <t< td=""><td>49,890</td><td>52,774</td><td>2,884</td><td>22.40</td><td>22.04</td><td>69000</td><td>Dietary</td><td></td><td>105,392</td><td>114,108</td><td>8,716</td><td>22.51</td><td>22.59</td></t<>	49,890	52,774	2,884	22.40	22.04	69000	Dietary		105,392	114,108	8,716	22.51	22.59
16,556       18,570       2,014       7.43       7.76       7200       Plant & Maineance       36,042       44,760       8,718       7.70       8.86         14,102       13,196       906       6.33       5.51       72500       Utilities       28,784       26,392       2,392       6.15       5.22         2,357       2,000       357       1.06       0.84       7265       Sewer Plant       4,268       4,000       268       0.91       0.79         12,048       12,211       163       5.41       5.10       72900       Accounting       26,374       27,105       732       5.63       5.37         4,154       4,036       118       1.87       1.05       7300       Medical Records       9.957       9,632       325       2.13       1.91         31,070       29,946       1,124       73.62       85.56       73100       Assisted Living       64,740       66,260       1,520       76.16       88.94         38,396       39,583       1,187       17.24       16.53       7320       Employee Benefits       309,438       322,642       13,204       66.09       63.86         10,870       17,431       66,677       67.39 <td>8,580</td> <td>8,950</td> <td>370</td> <td>3.85</td> <td>3.74</td> <td>70000</td> <td>Laundry</td> <td></td> <td>16,791</td> <td>17,900</td> <td>1,109</td> <td>3.59</td> <td>3.54</td>	8,580	8,950	370	3.85	3.74	70000	Laundry		16,791	17,900	1,109	3.59	3.54
14,102       13,196       906       6.33       5.51       72500       Utilities       28,784       26,392       2,392       6.15       5.22         2,357       2,000       357       1.06       0.84       72865       Sewer Plant       4,268       4,000       268       0.91       0.79         12,048       12,211       163       5.41       5.10       7290       Accounting       26,374       27,105       732       5.63       5.37         4,154       4,036       118       1.87       1.69       7300       Medical Records       9,957       9,632       325       2.13       1.91         31,070       29,946       1,124       73.62       85.56       73100       Assisted Living       64,740       66,260       1,520       76.16       88.94         38,396       39,583       1,187       17.24       16.53       73200       Genral & Administration       80,125       82,413       2,288       17.11       16.31         14,694       161,321       12,627       66.77       67.39       7320       Employee Benefits       309,438       322,642       13,204       66.09       63.86         10,670       17,431       6,561	18,464	18,972	508	8.29	7.92	71000	Housekeeping		38,589	38,731	142	8.24	7.67
1.105       1.06       1.06       0.84       72865       Sewer Plant       4.268       4.000       268*       0.91       0.79         12,048       12,211       163       5.41       5.10       7290       Accounting       26,374       27,105       732       5.63       5.37         4,154       4,036       118*       1.87       1.69       7300       Medical Records       9,957       9,632       3225*       2.13       1.91         31,070       29,946       1,124*       73.62       85.56       7310       Assisted Living       64,740       66,260       1,520       76.16       88.94         38,396       39,583       1,187       17.24       16.53       73200       General & Administration       80,125       824.13       2,288       17.11       16.31         148,694       161,321       12,627       66.77       67.39       73270       Employee Benefits       309,438       322,642       13,204       66.09       63.86         10,870       17,431       6,561       4.88       7.28       73400       Insurace       80,178       34,862       45,316*       17.12       6.90         93,640       93,632       8*       42.05 <td>16,556</td> <td>18,570</td> <td>2,014</td> <td>7.43</td> <td>7.76</td> <td>72000</td> <td>Plant &amp; Maintenance</td> <td></td> <td>36,042</td> <td>44,760</td> <td>8,718</td> <td>7.70</td> <td>8.86</td>	16,556	18,570	2,014	7.43	7.76	72000	Plant & Maintenance		36,042	44,760	8,718	7.70	8.86
12,048       12,211       163       5.41       5.10       7290       Accounting       26,374       27,105       732       5.63       5.37         4,154       4,036       118       1.87       1.69       7300       Medical Records       9,957       9,632       325       2.13       1.91         31,070       29,946       1,124       73.62       85.56       7310       Assisted Living       64,740       66,260       1,520       76.16       88.94         38,396       39,583       1,187       17.24       16.53       7320       General & Administration       80,125       82,413       2,288       17.11       16.31         148,694       161,321       12,627       66.77       67.39       7320       Employee Benefits       309,438       322,642       13,204       66.09       63.86         10,870       17,431       6,561       4.88       7.28       7340       Depreciation       187,280       187,265       15       40.00       37.07         200       325       125       0.09       0.14       80000       Couptional Therapy Supplies       1,429       940       489       0.31       0.13         1,165       470       695 <td>14,102</td> <td>13,196</td> <td>906 *</td> <td>6.33</td> <td>5.51</td> <td>72500</td> <td>Utilities</td> <td></td> <td>28,784</td> <td>26,392</td> <td>2,392 *</td> <td>6.15</td> <td>5.22</td>	14,102	13,196	906 *	6.33	5.51	72500	Utilities		28,784	26,392	2,392 *	6.15	5.22
4.154       4.036       118 *       1.87       1.69       7300       Medical Records       9.957       9.632       325 *       2.13       1.91         31,070       29.946       1.124 *       73.62       85.56       7310       Assisted Living       64.740       66.260       1,520       76.16       88.94         38,396       39,583       1,187       17.24       16.53       73200       General & Administration       80,125       82,413       2,288       17.11       16.31         148,694       161,321       12,627       66.77       67.39       73270       Employee Benefits       309,438       322,642       13,204       66.09       63.86         10,870       17,431       6,561       4.88       7.28       73400       Insurance       80,178       34.862       46,316       17.12       6.90         93,640       93,632       8       42.05       39.11       73400       Depreciation       187,280       187,265       15       40.00       37.07         200       325       125       0.09       0.14       8000       Physical Therapy Supplies       1,429       940       489       0.31       0.19       0.02         1,165	2,357	2,000	357 *	1.06	0.84	72865	Sewer Plant		4,268	4,000	268 *	0.91	0.79
1,100       1,124       73.62       85.67       73100       Assisted Living       64,740       66,260       1,520       76.16       88.94         31,070       29,946       1,124       73.62       85.67       73100       Assisted Living       64,740       66,260       1,520       76.16       88.94         38,396       39,583       1,187       17.24       16.53       73200       General & Administration       80,125       82,413       2,288       17.11       16.31         148,694       161,321       12,627       66.77       67.39       73270       Employee Benefits       309,438       322,642       13,204       66.09       63.86         10,870       17,431       6,561       4.88       7.28       73400       Insurance       80,178       34,862       45,316       17.12       6.90         93,640       93,632       8       42.05       39.11       73440       Depreciation       187,280       187,265       15       40.00       37.07         200       325       125       0.09       0.14       80000       Physical Therapy Supplies       1,429       940       489       0.31       0.19         1,165       470       695	12,048	12,211	163	5.41	5.10	72900	Accounting		26,374	27,105	732	5.63	5.37
38,396       39,583       1,187       17.24       16.53       73200       General & Administration       80,125       82,413       2,288       17.11       16.31         148,694       161,321       12,627       66.77       67.39       73270       Employee Benefits       309,438       322,642       13,204       66.09       63.86         10,870       17,431       6,561       4.88       7.28       73400       Insurance       80,178       34,862       45,316       17.12       6.90         93,640       93,632       8       42.05       39.11       73400       Depreciation       187,280       187,265       15       40.00       37.07         200       325       125       0.09       0.14       80000       Physical Therapy Supplies       685       665       35       0.15       0.13         1,165       470       695       0.52       0.20       81000       Occupational Therapy Supplies       1,429       940       489       0.31       0.19         50       50       0.52       0.20       82000       Speech Therapy Supplies       100       100       0.02         821,654       853,300       31,646       368.95       356.43	4,154	4,036	118 *	1.87	1.69	73000	Medical Records		9,957	9,632	325 *	2.13	1.91
148,694       161,321       12,627       66.77       67.39       73270       Employee Benefits       309,438       322,642       13,204       66.09       63.86         10,870       17,431       6,561       4.88       7.28       73400       Insurance       80,178       34,862       45,316*       17.12       6.90         93,640       93,632       8*       42.05       39.11       73440       Depreciation       187,280       187,265       15*       40.00       37.07         200       325       125       0.09       0.14       80000       Physical Therapy Supplies       685       650       35*       0.15       0.13         1,165       470       695*       0.52       0.20       81000       Occupational Therapy Supplies       1,429       940       489*       0.31       0.19         50       50       0.52       0.20       82000       Speech Therapy Supplies       1,798,566       1,778,693       19,874*       384.14       352.08         821,654       853,300       31,646       368.95       356.43       Total VERATING EXPENSE       1,798,566       1,778,693       11,427       (27.79)       (47.81) <t< td=""><td>31,070</td><td>29,946</td><td>1,124 *</td><td>73.62</td><td>85.56</td><td>73100</td><td>Assisted Living</td><td></td><td>64,740</td><td>66,260</td><td>1,520</td><td>76.16</td><td>88.94</td></t<>	31,070	29,946	1,124 *	73.62	85.56	73100	Assisted Living		64,740	66,260	1,520	76.16	88.94
10,870       17,431       6,561       4.88       7.28       73400       Insurance       80,178       34,862       45,316       17.12       6.90         93,640       93,632       8       42.05       39.11       73440       Depreciation       187,280       187,265       15       40.00       37.07         200       325       125       0.09       0.14       8000       Physical Therapy Supplies       685       650       35       0.15       0.13         1,165       470       695       0.52       0.20       8100       Occupational Therapy Supplies       1,429       940       489       0.31       0.19         50       50       0.02       8200       Speech Therapy Supplies       100       100       0.02         821,654       853,300       31,646       368.95       356.43       Total OPERATING EXPENSE       1,798,566       1,778,693       19,874       384.14       352.08         (44,173)       (119,344)       75,172       (19.84)       (49.85)       Total Income / Loss From Operations       (130,105)       (241,533)       111,427       (27.79)       (47.81)         add back in depreciation       187,280       187,265       187,265	38,396	39,583	1,187	17.24	16.53	73200	General & Administration		80,125	82,413	2,288	17.11	16.31
93,640       93,632       8 *       42.05       39.11       73440       Depreciation       187,280       187,265       15 *       40.00       37.07         200       325       125       0.09       0.14       80000       Physical Therapy Supplies       685       650       35 *       0.15       0.13         1,165       470       695 *       0.52       0.20       81000       Occupational Therapy Supplies       1,429       940       489 *       0.31       0.19         50       50       0.02       82000       Speech Therapy Supplies       100       100       0.02       0.02         821,654       853,300       31,646       368.95       356.43       Total OPERATING EXPENSE       1,798,566       1,778,693       19,874 *       384.14       352.08         (44,173)       (119,344)       75,172       (19.84)       (49.85)       Total Income / Loss From Operations       (130,105)       (241,533)       111,427       (27.79)       (47.81)         add back in depreciation       187,280       187,265       187,265	148,694	161,321	12,627	66.77	67.39	73270	Employee Benefits		309,438	322,642	13,204	66.09	63.86
200       325       125       0.09       0.14       80000       Physical Therapy Supplies       685       650       35 *       0.15       0.13         1,165       470       695 *       0.52       0.20       81000       Occupational Therapy Supplies       1,429       940       489 *       0.31       0.19         50       50       0.02       82000       Speech Therapy Supplies       100       100       0.02       0.02         821,654       853,300       31,646       368.95       356.43       Total OPERATING EXPENSE       1,798,566       1,778,693       19,874 *       384.14       352.08         (44,173)       (119,344)       75,172       (19.84)       (49.85)       Total Income / Loss From Operations       (130,105)       (241,533)       111,427       (27.79)       (47.81)         add back in depreciation       187,280       187,265	10,870	17,431	6,561	4.88	7.28	73400	Insurance		80,178	34,862	45,316 *	17.12	6.90
1,165       470       695 *       0.52       0.20       81000       Occupational Therapy Supplies       1,429       940       489 *       0.31       0.19         50       50       0.02       82000       Speech Therapy Supplies       100       100       0.02       0.02         821,654       853,300       31,646       368.95       356.43       Total OPERATING EXPENSE       1,798,566       1,778,693       19,874 *       384.14       352.08         (44,173)       (119,344)       75,172       (19.84)       (49.85)       Total Income / Loss From Operations       (130,105)       (241,533)       111,427       (27.79)       (47.81)         add back in depreciation       187,280       187,265	93,640	93,632	8 *	42.05	39.11	73440	Depreciation		187,280	187,265	15 *	40.00	37.07
100       100       100       100       100       0.02         50       50       0.02       82000       Speech Therapy Supplies       100       100       0.02         821,654       853,300       31,646       368.95       356.43       Total OPERATING EXPENSE       1,798,566       1,778,693       19,874       384.14       352.08         (44,173)       (119,344)       75,172       (19.84)       (49.85)       Total Income / Loss From Operations       (130,105)       (241,533)       111,427       (27.79)       (47.81)         add back in depreciation       187,280       187,265	200	325	125	0.09	0.14	80000	Physical Therapy Supplies		685	650	35 *	0.15	0.13
821,654       853,300       31,646       368.95       356.43       Total OPERATING EXPENSE       1,798,566       1,778,693       19,874       384.14       352.08         (44,173)       (119,344)       75,172       (19.84)       (49.85)       Total Income / Loss From Operations       (130,105)       (241,533)       111,427       (27.79)       (47.81)         add back in depreciation	1,165	470	695 *	0.52	0.20	81000	Occupational Therapy Supplies		1,429	940	489 *	0.31	0.19
(44,173)       (119,344)       75,172       (19.84)       (49.85)       Total Income / Loss From Operations       (130,105)       (241,533)       111,427       (27.79)       (47.81)         add back in depreciation       187,280       187,265		50	50		0.02	82000	Speech Therapy Supplies			100	100		0.02
add back in depreciation 187,280 187,265	821,654	853,300	31,646	368.95	356.43	Total O	PERATING EXPENSE		1,798,566	1,778,693	19,874 *	384.14	352.08
	(44,173)	(119,344)	75,172	(19.84)	(49.85)	Total Ir	ncome / Loss From Operations	_	(130,105)	(241,533)	111,427	(27.79)	(47.81)
						add bad	ck in depreciation	1	187,280	187,265			
						NET			57,175	(54,268)			

# (10B)

#### Jan to December 2023 Cash Flow

				Net	
	Cash Re	eceipts	Expenses	Cash	Explanation
Jan	\$ 838	3,662	\$ 856,466	-\$17,805	2 holidays; sick payout (300,000 tx. from debt service to general fund)
Feb	\$ 719	9,507	\$ 729,954	-\$10,447	Medicare pymts totaling \$191,893 not rec'd until March;
Mar				\$0	
Apr				\$0	
May				\$0	
June				\$0	
Jul				\$0	
Aug				\$0	
Sept				\$0	
Oct				\$0	
Nov				\$0	
Dec				\$0	
	\$ 1,55	8,169	\$1,586,420	\$ (28,251)	

### Jan to December 2022 Cash Flow

		Net	
	Cash Receipts	Expenses Cash	Explanation
Jan	\$ 691,532	\$ 725,527 -\$33,9	95 sick payout; 2 holidays
Feb	\$ 598,393	\$ 744,213 -\$145,83	20 includes \$56,661 Worker's comp refund; Medicare pymt \$155,131 deposited in March
Mar	\$ 851,995	\$ 698,087 \$153,9	f 08 includes \$155,131 Medicare payment typically rec'd in February
Apr	\$ 794,807	\$ 914,431 -\$119,63	24 3 payrolls and Easter Holiday
May	\$ 623,209	\$ 718,783 -\$95,5	75 Medicare <code>pymt</code> \$176,654.18 won't come in until June d/t Memorial Holiday
June	\$ 1,235,100	\$ 737,418 \$497,6	82 Medicare pymt \$176,654.18 from May rec'd; SP Payment \$374,450 rec'd; holiday payroll
Jul	\$ 776,867	\$1,236,253 -\$459,33	36 July 4th holiday; \$200,00 tx to Capital Fund; \$300,000 tx. to Debt Service Fund
Aug	\$ 758,036	\$ 715,325 \$42,7	10
Sept	\$ 765,696	\$ 939,005 -\$173,3	O9 3 Paydates and Labor Day Holiday
Oct	\$ 752,821	\$ 723,407 \$29,4	14
Nov	\$ 748,552	\$ 768,102 -\$19,5	50 Closed FOGO CD; \$56,019.93 to Capital Fund for Shelter
Dec	\$ 1,283,069	\$ 857,564 \$425,5	05 SP Pymt \$196,500; Medicaid Retro \$271,068.16; Thanksgiving Hol
	\$ 9,880,075	\$9,778,115 \$ 101,96	December expenses include pymt of \$ 139,745.03 to WI Co. Mutual Ins. (worker's comp)

December expense include concrete for Shelter- Foundation to reimburse with Grant



Pine Valley March 02, 2023

Prepared By: Robert C. Carns MCSE, CCNA, CCDA, MCNE, CCA

Qty.	Description	Price
13 Cisco Meraki	MR46 AccessPoint	\$ 17,659.72
13 Meraki MR E	nterprise License - 3 Year	\$ 3,663.40
13 Meraki MR E	nterprise License - 5 Year	\$ 6,105.45